

AGGRAVATED ASSAULT ALL OTHER LARCENY

FORCIBLE FONDLING FORCIBLE RAPE

MOTOR VEHICLE THEFT

THEFT FROM MOTOR VEHICLE

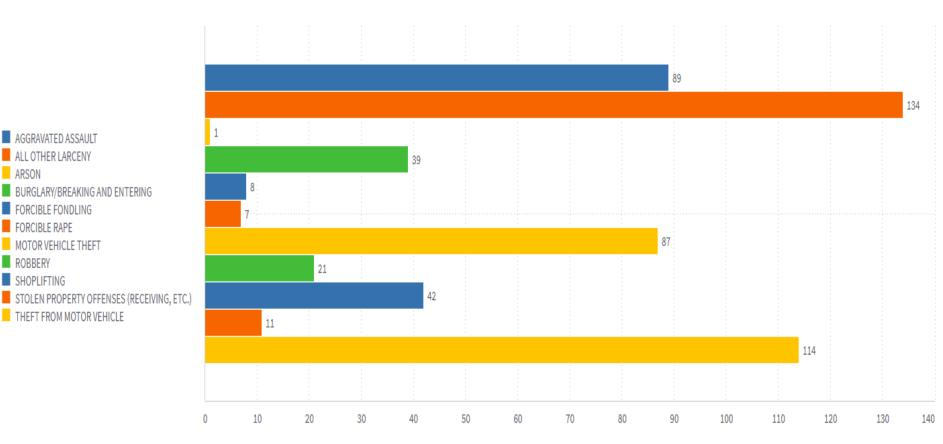
ARSON

ROBBERY

SHOPLIFTING

All Sectors







AGGRAVATED ASSAULT ALL OTHER LARCENY

FORCIBLE FONDLING MOTOR VEHICLE THEFT

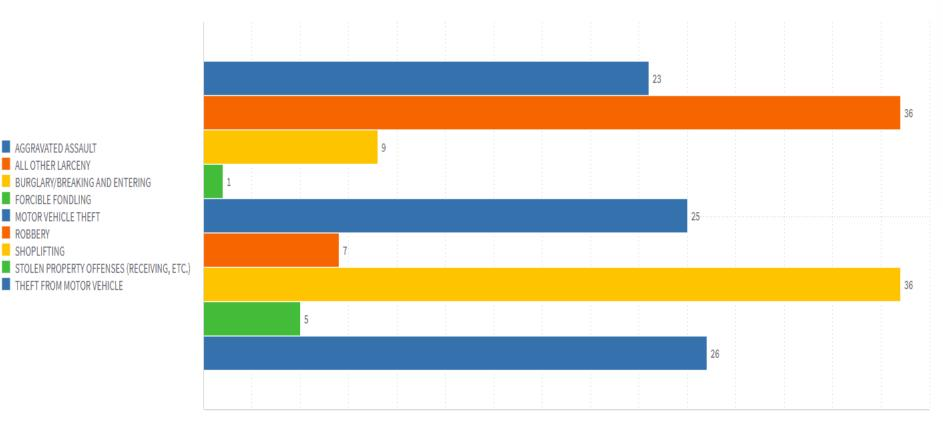
THEFT FROM MOTOR VEHICLE

ROBBERY SHOPLIFTING

BURGLARY/BREAKING AND ENTERING



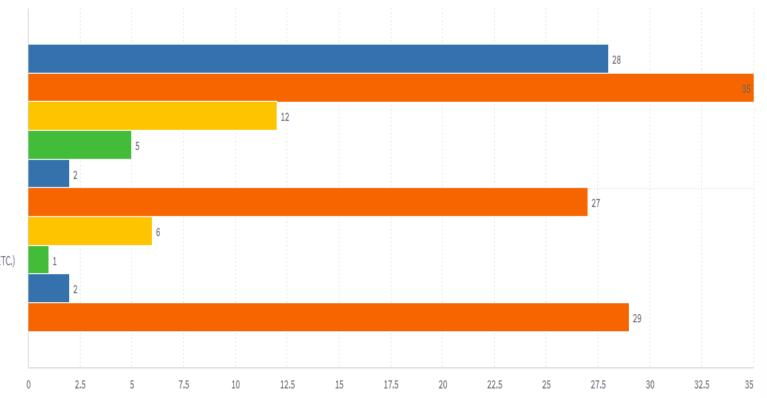






Sector 2





ALL OTHER LARCENY
BURGLARY/BREAKING AND ENTERING
FORCIBLE FONDLING
FORCIBLE RAPE
MOTOR VEHICLE THEFT
ROBBERY
SHOPLIFTING

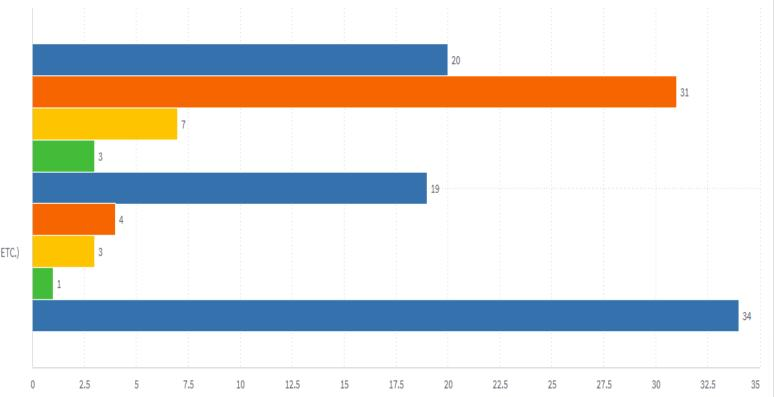
AGGRAVATED ASSAULT

- STOLEN PROPERTY OFFENSES (RECEIVING, ETC.)
- THEFT FROM MOTOR VEHICLE



Sector 3





- AGGRAVATED ASSAULT
- BURGLARY/BREAKING AND ENTERING
- FORCIBLE RAPE
- MOTOR VEHICLE THEFT
- ROBBERY
- SHOPLIFTING
- STOLEN PROPERTY OFFENSES (RECEIVING, ETC.)
- THEFT FROM MOTOR VEHICLE



AGGRAVATED ASSAULT ALL OTHER LARCENY

FORCIBLE FONDLING FORCIBLE RAPE

MOTOR VEHICLE THEFT

THEFT FROM MOTOR VEHICLE

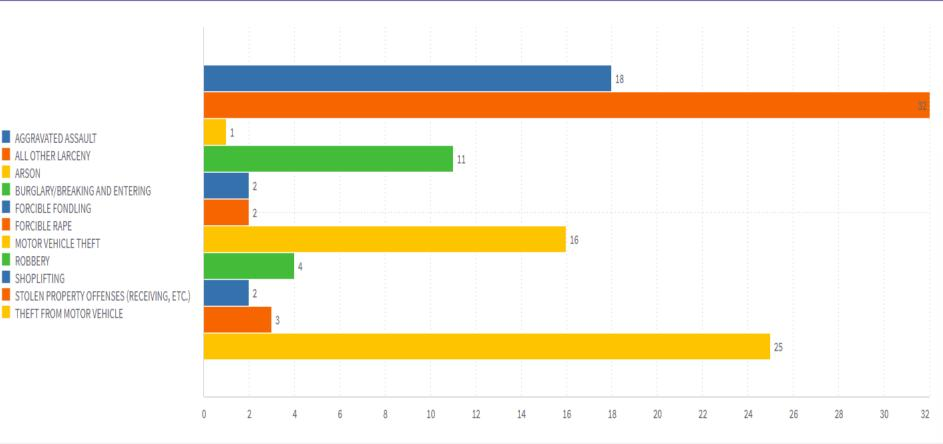
ARSON

ROBBERY

SHOPLIFTING

Sector 4







2023 VS. 2024



Clayton County Police NIBRS Part One Crimes Comparison	2023	2024	% Change
Aggravated Assault	1,205	1,085	10%
Arson	49	28	42.9%
Burglary/Breaking & Entering	918	699	23.9%
Rape	268	270	0.7%
Involuntary servitude	3	5	66.7%
Motor Vehicle Theft	1,649	1,200	27.2%
Murder & non-neglect manslaughter	41	26	36.6%
Robbery	297	285	4%
Theft	3,835	3,014	21.4%
Theft from Motor Vehicle	1,983	1,397	29.6%
Grand Total	9,936	7,747	22%

NIBRS Reporting Part One Crimes