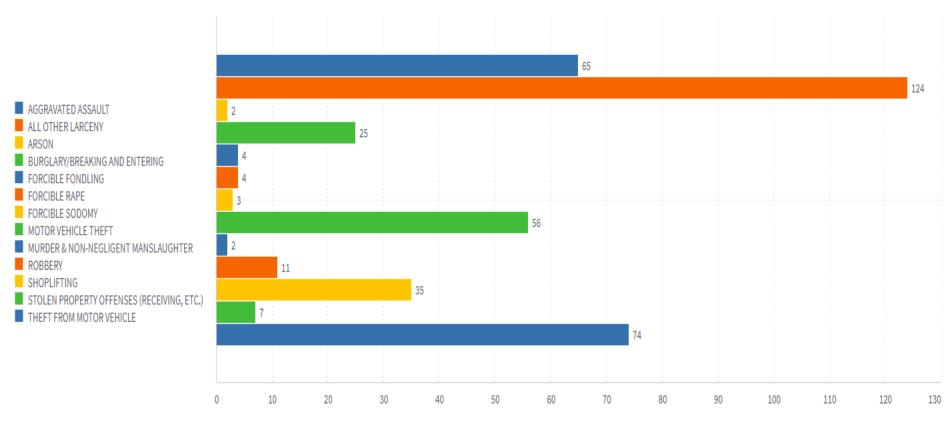


All Sectors

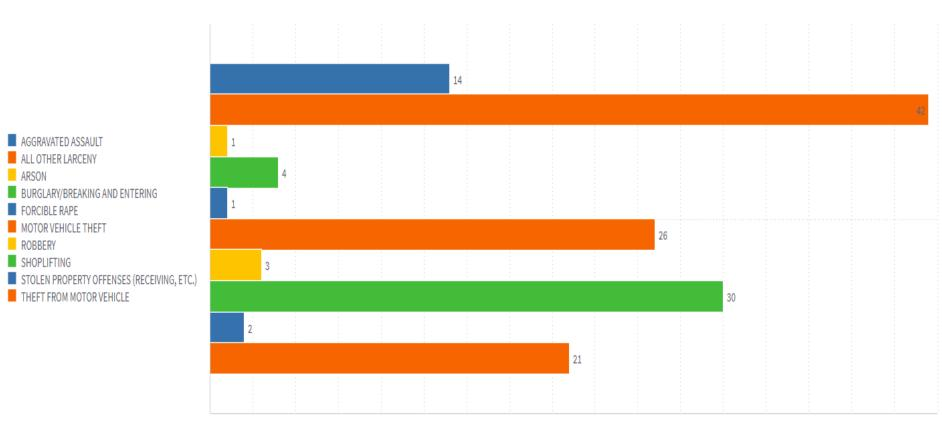




February 2025 Number of Part One Crimes



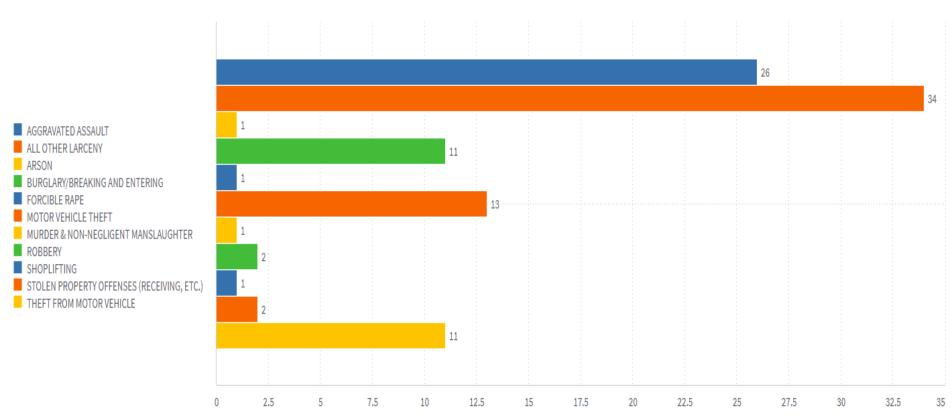




February 2025 Number of Part One Crimes



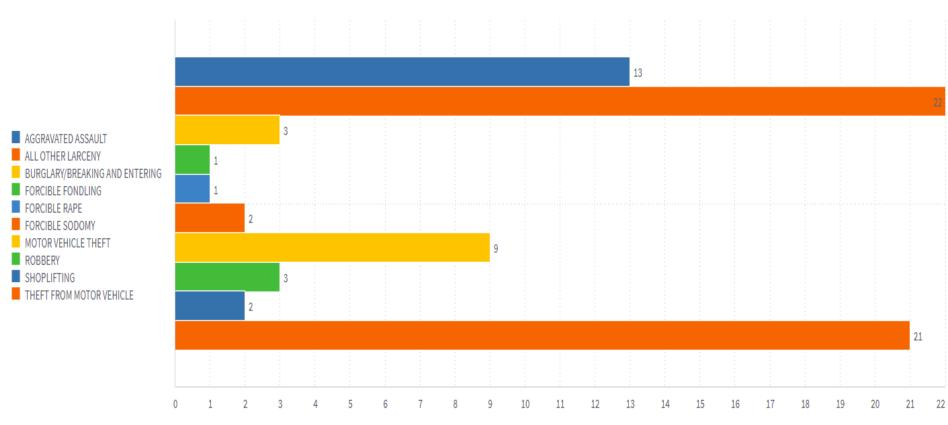




February 2025 Number of Part One Crimes



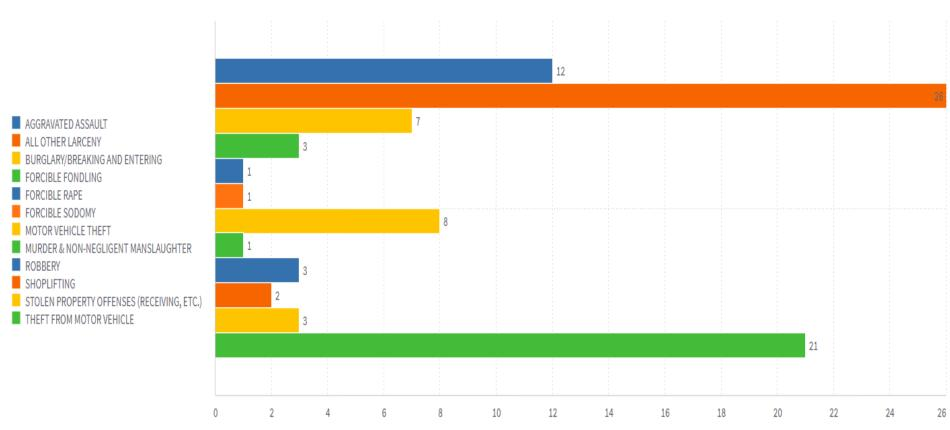




February 2025 Number of Part One Crimes







February 2025 Number of Part One Crimes



2023 VS. 2024



Clayton County Police NIBRS Part One Crimes Comparison	2023	2024	% Change
Aggravated Assault	1,205	1,085	10%
Arson	49	28	42.9%
Burglary/Breaking & Entering	918	699	23.9%
Rape	268	270	0.7%
Involuntary servitude	3	5	66.7%
Motor Vehicle Theft	1,649	1,200	27.2%
Murder & non-neglect manslaughter	41	26	36.6%
Robbery	297	285	4%
Theft	3,835	3,014	21.4%
Theft from Motor Vehicle	1,983	1,397	29.6%
Grand Total	9,936	7,747	22%

NIBRS Reporting Part One Crimes



2024 VS. 2025



Clayton County Police NIBRS Part One Crimes Comparison	01/01/2024-03/02/2024	01/01/2025-03/02/2025	% Change Green- Decrease Red- Increase
Aggravated Assault	178	156	12.4%
Arson	6	3	50%
Burglary/Breaking & Entering	131	67	48.9%
Rape	47	24	49%
Involuntary servitude	0	0	0
Motor Vehicle Theft	208	150	27.9%
Murder & non-neglect manslaughter	4	3	25%
Robbery	48	32	33.3%
Theft	481	358	25.6%
Theft from Motor Vehicle	266	189	29%
Total of Part One Case Numbers	1,337	940	30%

NIBRS Reporting Part One Crimes